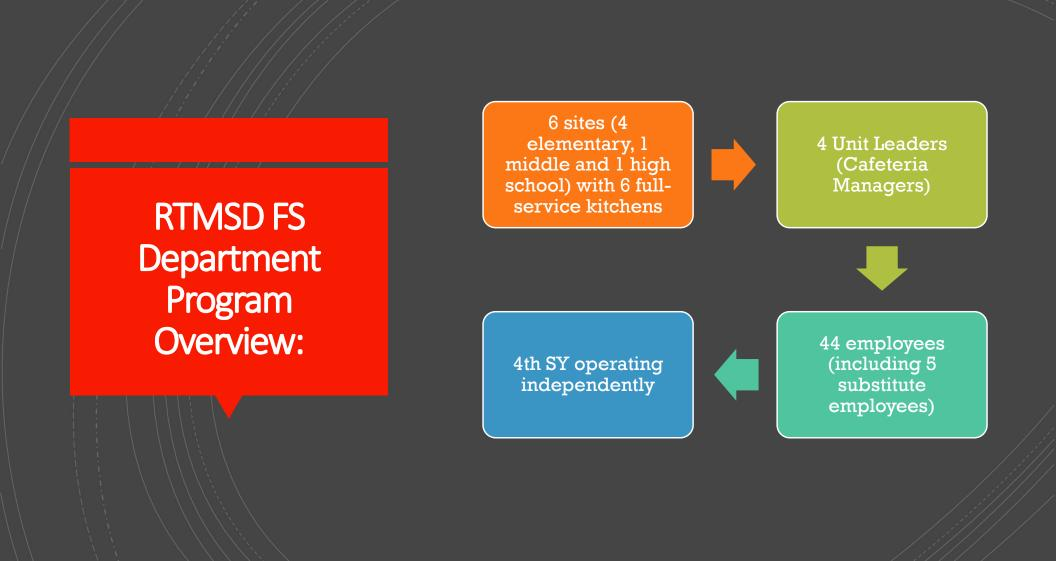
# 25-26 SY Food Service Operations

Rose Tree Media SD Food Service Department



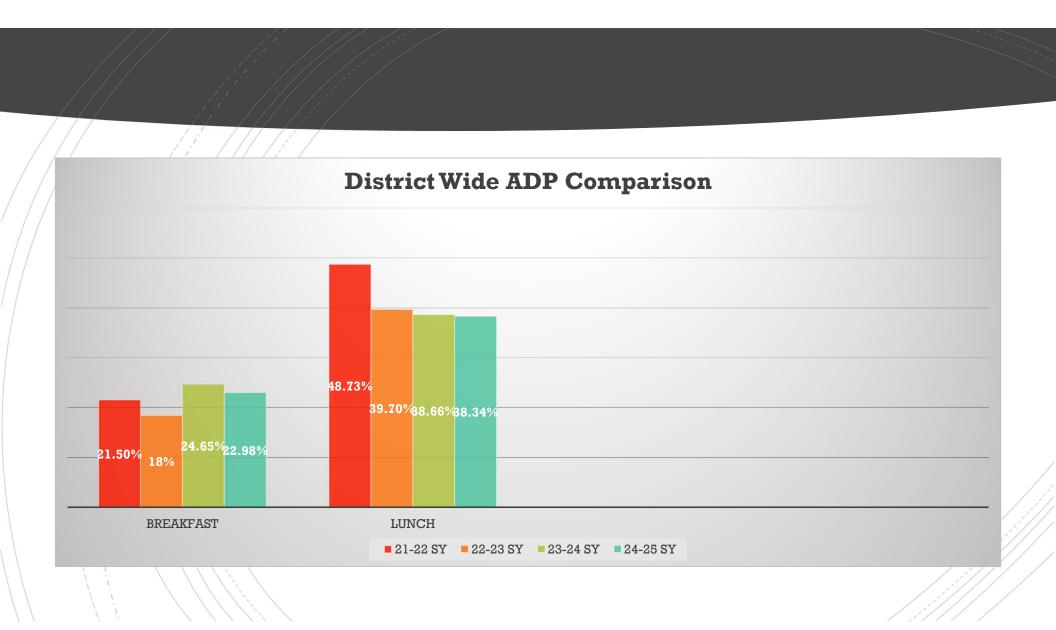
#### **F/R Student Data Comparison**



# Breakfast

Average Daily Meal Participation (ADP)

# Lunch



## Breakfast program overview: Current year (24-25 SY)

### Average Daily Participation: (Breakfast)

- Elementary: 25.1% (combined)
  - 17% MES
  - 14% RTE
  - 35.2% GES
  - 34.1% ILES
- Secondary: 22% (combined)
  - 19.3% SLMS
  - 24% PHS

#### **Elementary:**

- Elementary: \$2.50
- Secondary: \$2.50
- Currently offering Universal Free Breakfast at all sites

#### Average Daily Participation: (Lunch)

Lunch program overview: Current year (24-25 SY)


- Elementary: 40.4% (combined)
- 37% MES
- 46% RTE
- 38.2% GES
- 40.4% ILES
- Secondary: 34.5% (combined)
- 33% SLMS
- 36% PHS

#### **Current Lunch Meal Prices**

- Elementary: \$3.35\*
- Secondary: \$3.85\*

\*USDA has not released the 2025-2026 PLE tool to determine lunch prices for the next SY

# Increased food costs for 25-26 SY:



K-12 formulated products are projected to increase in price each school year



Manufacturers are changing formulations every year to meet USDA nutrition guidelines

Labor shortages from manufacturers; higher costs for goods and services from manufacturers



Stricter Food Safety and Nutrition Regulations

All breakfast and lunch items served to students at RTMSD meet the USDA federal nutrition guidelines and regulations.

## Increased supply costs for 25-26 SY:

## SWITCH TO CARDBOARD/ECO FRIENDLY PAPER PRODUCTS

MANUFACTURERS/SUPPLIERS INCREASING PRICING RELATED TO TARIFFS FOR NON-DOMESTIC SUPPLIES

# Budget (25-26SY) Expenditures

### **EXPENSES:**

Overall 25-26 SY FS budget expenditures increase 3.42%\*

Contributing areas:

- Supply cost increase (~6.7%)\*
- Milk cost increase (~3%)\*
- Food cost increase (~3.5%)\*
- Equipment replacement
- EQUIPMENT REPLACEMENT:

25-26 SY will include the cost of replacing GES walk-in freezer

 ${\sim}\$150,000$  to be covered by the FS department funds

### MEAL PRICES:

USDA has not released PLE tool yet to PDE

- Lunch prices are expected to remain unchanged, contingent upon the results of the PLE tool
  - PLE tool may indicate raising lunch meal prices between \$0.05-\$0.10.
- Federal requirement
- Breakfast
  - \$2.50 for breakfast
  - Currently serving Universal Free Breakfast

### **REVENUE**:

- Federal and state subsidy rates are forecasted to remain the same for the 24-25 SY
- Federal & State funding reimbursement generate approximately 39% of FS revenue budget

# Budget (25-26SY) Revenue

